



parkere@parkhill.k12.mo.us

@PurposefulParker on IG

Tara Wineinger, M.S. Sped, EDS Administration
Assistive Technology Facilitator

wiheingert@parkhill.k12.mo.us

atwineinger on IG

**atarwineinger** on Twitter

# Why are we here?

Identify ways AAC can be used to support academics.

Identify ways AAC can be used to support social skills.

Identify tools used to support AAC implementation.

# Remember to use Aided Language!

Aided Language Input/Aided Language
 Stimulation is a method of providing
 language input in the mode the child
 is using

Example: Pointing to picture symbols/words on their device or a reproduction.

Just as we can't expect a student to learn language without models, we can't expect them to learn how to use AAC without models.

# Natural Aided Language/Aided Language Stimulation



- Model language naturally all the time!
- Start slowly
- Build on the input you provided as NAL becomes second nature

Language is NOT an Activity!







# Remember to Teach Core Vocabulary!

- A small set of basic words that are used frequently and across contexts (Cross, Baker, Klotz, & Badman, 2006).
- They tend to be pronouns, verbs, and demonstratives because they represent words that generally do not change (Stubbs, 1986).
- Words like "big," "little," "give," "eat," "go," and "you" are examples used everyday in many situations.
- As natural speakers, we communicate over 80% of what we say using CORE LANGUAGE, a set of 200-300 words we combine in new ways each time we speak.

# Fringe vocabulary is important too!


• "Fringe" words like people's names, favorite toys and favorite TV shows can become part of that individual's "core" and can/should be incorporated to keep communication meaningful.

 Examples: red= personal fringe green=core

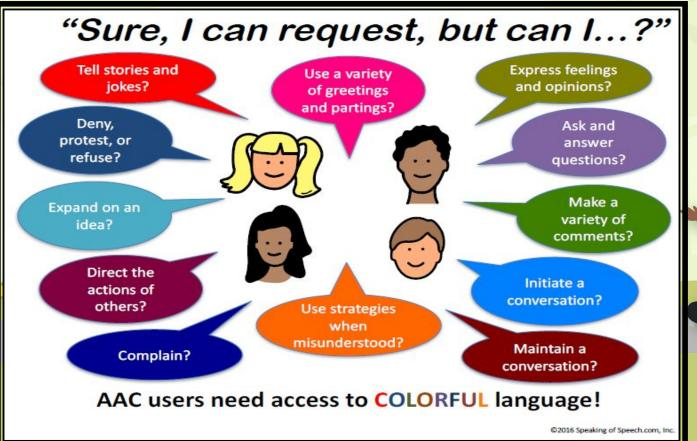
go Chiefs more monsoon have Oprah
parsley and Pluto see Paw Patrol
run Royals is Imagine Dragons are like







## How do our students use AAC?





#### How we implement these functions of language in Park Hill.

Language Groups
Academic Activities
Literacy & Writing
Social Skills & Play
Routines
Social Communication
Tools for Implementation



# Language Group Elementary Classroom

More
Turn it on!







# **Language Group - Middle School**

In Out







# Language Therapy - Scavenger Hunt - High School

Transitioning from LAMP to Touch Chat


I see

Drink

Water

This









#### **Academic Activities - Elementary School**

Using Chat Editor to teach about coins and their value or as a classroom tool











# **Literacy & Writing**







# Literacy - Elementary/Library time









# Literacy

Adapted books from and Visual for parts of speech









# Literacy based AAC group



Target Words:
roll
dirty
messy
yucky
big
little





## Literacy & Writing - Sequencing - Preschool

Does great with using AAC to request, share, participate in group.






Learning to use for sequencing of events and story telling.
First
Next
Last





# **Literacy & Writing - Preschool**

Copying text using the keyboard.



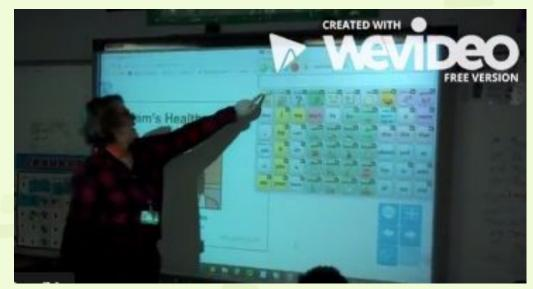






#### **Literacy - Group Reading - Middle School**

Learning Parts of Speech







# **Social Skills & Play Routines**













# **Child Directed Play - Preschool**

Barbie Tea Party

More

Hot Tea





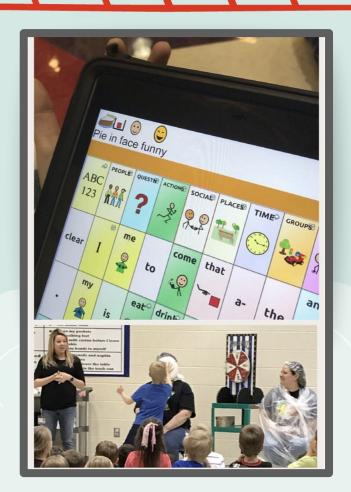


# **Social Play and Conversation - Preschool**












Targeted Skill was *Directing Others*, but chose to *Tell a Joke* Instead

**Expressing Feelings** 

# **Holiday Celebrations**







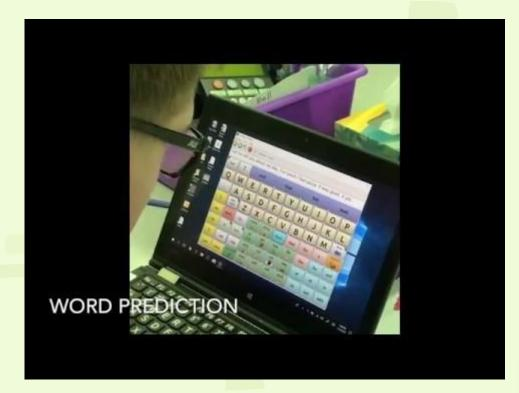
## **Social Communication at Work**







# **Emailing**







# Alexa







#### **Tools for Implementation**

I can do it QUESTN !

Create a visual sequence as a visual cue for targeted vocabulary.

Post targeted vocabulary on the

device.









#### Ideas to support implementation


- Project Chat Editor on your Smartboard
- Use a printed version of the vocabulary








# **Tools for Implementation**











# **Tools for Implementation**









#### **Tools for Implementation - Elementary Level**

Student Descriptions of Artwork







# Food Expansion in the Elementary Classroom









# **Using AAC Across Settings**









# Embed core words into the daily routine.

www.praacticalAAC.org










# Activities to increase understanding of AAC

















parkere@parkhill.k12.mo.us

@PurposefulParker on IG

Tara Wineinger, M.S. Sped, EDS Administration
Assistive Technology Facilitator

wiheingert@parkhill.k12.mo.us

atwineinger on IG

**atarwineinger** on Twitter